Oscar 11: Highlights

Highlights of the New Features Found in Oscar 11

Peter Hutten-Czapski,MD

Copyright 2011 under creative commons

"Search" for next appt

- The appointment screen now sports a [S] link next to the [W]eek view link
- The [S]earch link allows for searching for upcoming open appointment slots

Hutten-Czapski, P-Doctor Appoi 🚽 ay Month Resources Search Report 1	<u>Billing Inbox⁸ * Msg¹ Con Pref eDoc Tickler²⁴⁸ A</u>	Admin - GO 📝	Help Log Out
Гие, 2011-08-09 ▶ <u>C</u> alendar	Hello Peter Hutten-Czapski *	all clinic Hutten-Czapski, Pete	Group:
	US Hutten-Czapski,Peter		

"Search" for next appt

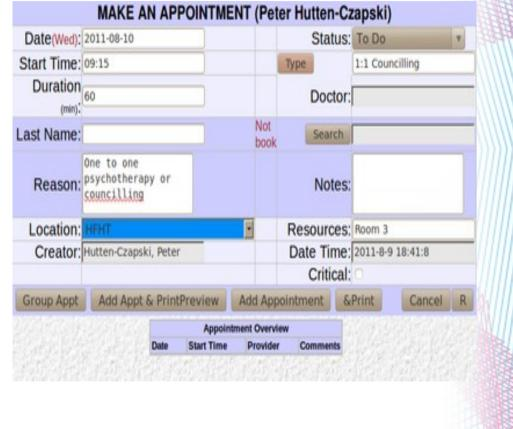
- To Search Pick
 - Provider
 - Day of the Week
 - Time of day
 - Appointment type (this matches the appointment template code eg 1)
 - Number of results
- Click "Search"
- Click on the desired time to make an appointment in that slot

Provider:		Hutten-Czapski, Peter 🔹					
Day of Wee	k:	Any Weekday 🔻					
Time of Day: Appointment type: Number of results:		9 am 🔻 to 5 pm 🔻					
		Any v					
							Number of r
Search	Close	3 7					
		3 v Provider					
Search Date	Close						
Search	Close	Provider					

SEARCH FOR NEXT AVAILABLE APPOINTMENT

Appointment "Type"

- There is a "Type" button in the make an appointment screen
- Clicking it gives you an option to prefill the appointment duration, reason and resources needed from a list of defaults (configured in Admin).
- In this case 1:1 Councilling was picked which changed the default length to 60 minutes, the reason to councilling, the location to HFHT and the resources to Room 3



Appointment "Type" Setting

- You can set the available "Type" in the admin screen
- Adding an appointment type, eg a 5 min same day appointment for prescription renewal, is a matter of filling the boxes.
- By clicking the list existing types can be edited or deleted

	Appoin	ntment Types				
		EDIT A	PPOINTMENT TY	'PE		
Name:	Rx		Duration:	5		
Reason	prescription ren	newal only	Notes:	advise docto waiting if i	r that the nex t is taking to	t patient is o long
Location:	Select Location	7	Resources:			
			Save			
Nam	e Duration	Reason	Notes	Location	Resources	

The Inbox

- The inbox now allows you to manually enter a laboratory result with the "Create Lab" link
- "OLIS Search" allows for polling the Ontario Lab database for patient results
- "HRM Status/Upload" allows for polling the Ontario Hospital Report database for patient results

Search	Close	Forwarding Rules	Default View	Forw	ard File	🖌 Docs 🖌 HL7 🗌 Norn	ial 🔲 Abnormal 🗌			atus/Upload Create L	
ssigned Doc	s							Lab Upl	load Doc Upload	Change view Pend	ling Do
Health Nu	umber F	Patient Name		Sex I	Result Status	Date of Test	Order Priority	Requesting Client	Discipline	Report Status	Ack
	5	<u>SRTEST, POI</u>		F		2011-08-25 08:36:00		Andrea Kulyski	/1.1	Partial	0
36242554	71 👖			М		2011-08-17 00:00:00		DR MCDERMOTT	Radiology	Final	0
39031121	53 *	See R, Thermos	<u>*</u>	М		2011-08-11 00:00:00		Pearce, Andrew	Cancer	Final	0
RODK925	512 <u>V</u>			F		2011-08-10 00:00:00		DR HUTTEN-CZAPSKI	Radiology	Final	0
57684707	17 🤦	General (, A	ALC: NOTICE	F		2011-08-08 00:00:00		DR MCDERMOTT	Radiology	Final	0
44004112	39 🔮					2011-08-06 00:00:00		DR MCDERMOTT	CONSULT	Final	0
21236757	18 *			F		2011-08-05 16:32:00		Saidi, Kevan	HEALTH	Final	0

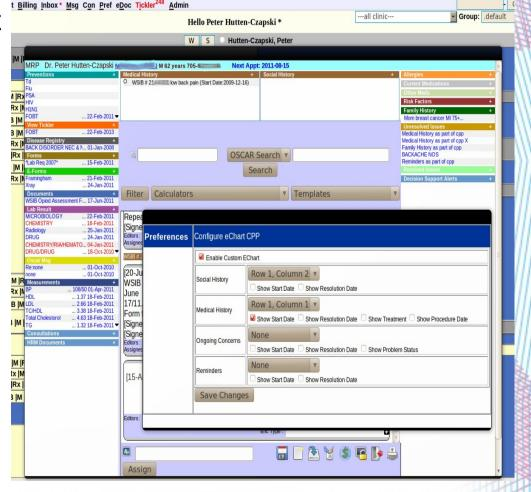
New Preferences

- In addition to the ability to place links to eforms and forms on the appointment screen (Oscar version10.12) you can now add your own custom URL link to the web or a specific Oscar page.
- You can tune the level at which Oscar will warn you of interactions
- You can set a default diagnosis and your default billing form
- You can show the DOB on prescriptions
- myMeds offers myOscar integration for prescriptions

		E E
	PREFERENCE	
Start Hour (0-23)	8	134
End Hour (0-23)	18	134
Period min.	15	
Group No	.default View/Edit Groups	
Print Qr Codes on Prescriptions		- 1/1/
Length of link and form names to display on appointment screen	3	
Encounter Forms to display on appointment screen	Lab Req Lab Req 2007 Lab Req 2007 Letterhead MMSE Mental Health Ovulation Pall Care	=
eForms to display on appointment screen	Induction Inductio Induction Induction Induction Induction Induction Inducti	
quick links to display on appointment screen	Remove Message : http://localhost:8080/oscar-SNAPSHOT/oscarMessenger/SendDem Name Link to Somewhere Url hic_no=\${demographicld} (expanded tokens in the url are \$(contextPath) and \${demographicld}) Add	
Rx Interaction Warning Level	Low v	
	Update Close	128
	Edit Default Billing Diagnostic Code	17
	Change Your Password	H
	Cat Dafault Cay	1
		TH

eChart CPP Setting

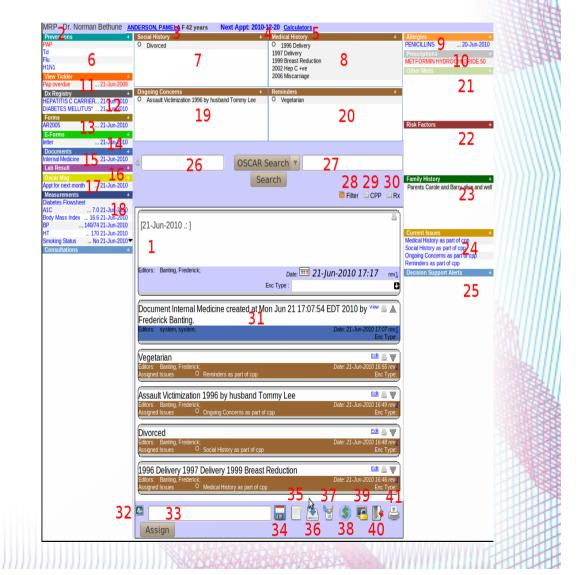
- Preferences also lets you adjust the presence, format and location of the Cumulative Patient Profile
- In the example only the Medical and Social histories are visible on the encounter screen



eChart Changes

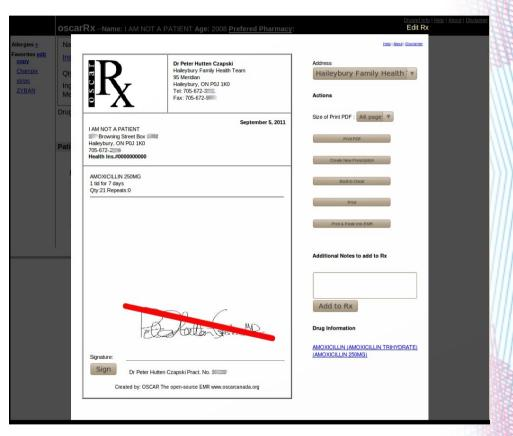
- HRM Documents gives you access to documents downloaded from the Hospital Report database
- Resolved Issues are now displayed
- The new Spell Check button works in all browsers

(in FireFox use the 'MedSpell' add in for this functionality)



eSigning Rx

- You can sign the Rx electronically if you have a Topaz tablet
- Simply click on the "Sign" button and you will be offered a window where you can insert your signature.
- When you click "Accept" then the signature will be transferred to the Rx ready for direct faxing from the desktop



Update Drugref

 The database that drugref uses as a list of medications can now be updated from Health Canada with this Admin function.

About

• The date of the last update is displayed

Drugref Update Drugref

Drugref has been updated on Wed May 25 10:19:14 EDT 2011 Update Drugref Database Update has started, it'll take about 1 hour to finish